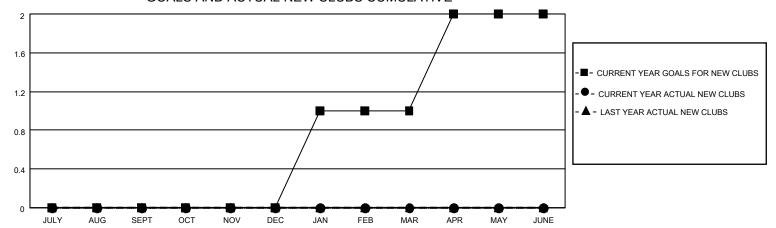
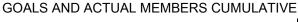
MONTHLY MEMBERSHIP PROGRESS REPORT

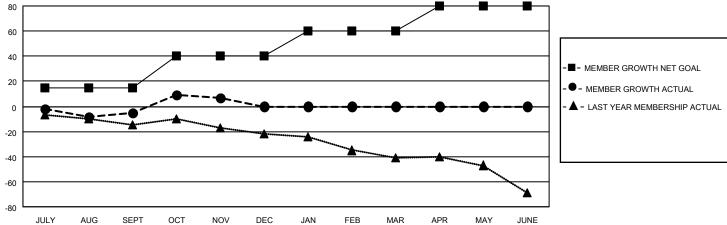
LOCATION ONTARIO District A 1 Results as of: 11/30/2022

Clubs RESULTS FOR 2022-2023				Members RESULTS FOR 2022-2023			
JULY/AUG/SEPT	0	0	0	JULY/AUG/SEPT	15	17	17
OCT/NOV/DEC	0	0	0	OCT/NOV/DEC	25	24	9
JAN/FEB/MAR	1	0	0	JAN/FEB/MAR	20	0	0
APR/MAY/JUNE	1	0	0	APR/MAY/JUNE	20	0	0

GOALS AND ACTUAL NEW CLUBS CUMULATIVE







JULY AUG SEFT	OCI NOV	DEC JAN TEB IMAK A	THE WAT SONE		
DROPPED CLUBS: 0		15 CLUBS OF 41 ADDED 1 OR MORE NEW MEMBERS	GENDER DISTRIBUTION		
		MORE NEW MEMBERS	MALE 828 (73		
			FEMALE	305 (26.92%)	
DROPPED MEMBERS			NON BINARY	0 (0.00%)	
DECEACED	2		PREFER NOT TO ANSWER	0 (0.00%)	
DECEASED	3				
CLUB CANCELLED	0	CLICK HERE FOR CUMULATIVE	TOTAL FAMILY UNIT MEMBERS	175	
OTHER	23	MEMBERSHIP DATA			
TOTAL	26		FAMILY MEMBERS PAYING HALF DUES 88		